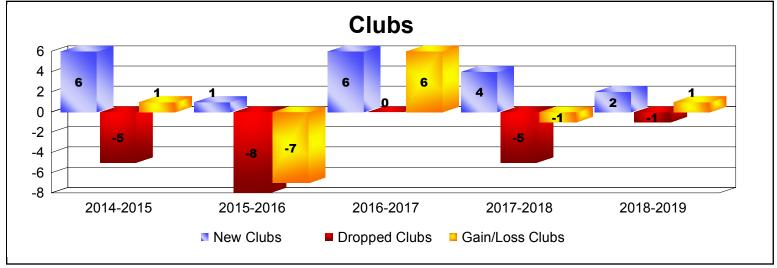
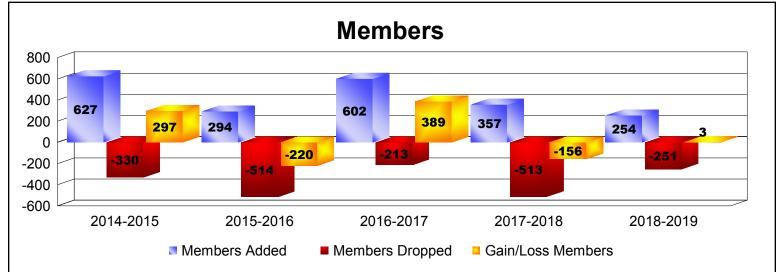
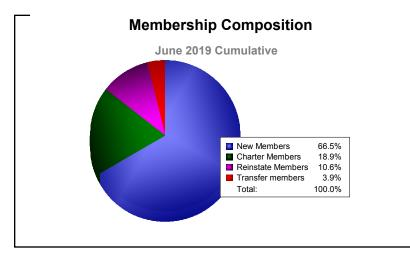
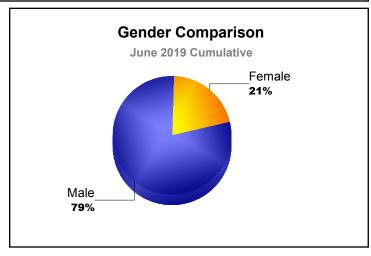
District 324A5 As of June 2019 Cumulative

Year	New Clubs	Dropped Clubs	Gain/ Loss Clubs	New Members	Charter Members	Reinstate Members	Transfer Members	Total Member Added	Total Members Dropped	Gain/ Loss Members
2014-2015	6	-5	1	459	154	4	10	627	-330	297
2015-2016	1	-8	-7	260	23	4	7	294	-514	-220
2016-2017	6	0	6	416	170	11	5	602	-213	389
2017-2018	4	-5	-1	263	76	15	3	357	-513	-156
2018-2019	2	-1	1	169	48	27	10	254	-251	3
Average	4	-4	0	313	94	12	7	427	-364	63









MBR0065 Page 1 of 1 10/3/2019 3:09:25PM